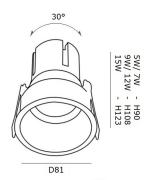
# RiZÖ



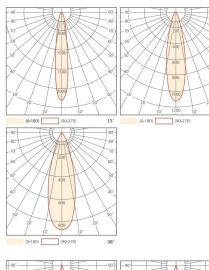


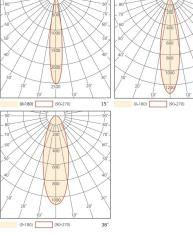


→ 74mm

9W

12W





# Indoor | Downlight

#### RZF07MR

Recessed Adjustable Downlight With Deep Reflector D81

# RZ05MR

Led Module 5W 425lm CRI90 50.000h IP44

#### RZ07MR

Led Module 7W 595Im CRI90 50.000h IP44

#### RZ09MR

Led Module 9W 765Im CRI90 50.000h IP44

#### RZ12MR

Led Module 12W 1020lm CRI90 50.000h IP44

## RZ15MR

Led Module 15W 1275lm CRI90 50.000h IP44

# Description

Housing: Cast aluminium, Adjustable, designed as heat sink, with connection cable. 0°-30° tilt, 360° rotation. Fixing ring: Matt White, Matt Black, ...

Mounting ring: white. Expanding spring fixing for ceiling thicknesses of 5-25mm. Includes control gear with Led driver separate. 2-pole terminal block.

LED module: High-power LEDs on metal-core PCB. Collimating lens made of optical Polymethyl. Tender and soft light to perfectly present the object without black spot and dark area.

Dimming driver can be optionally sold separately: Dali, 0-10V, Triac, Wireless.

Darklight reflector: Matt White, Matt Black, Customized. High quality optical diffuser reduce LED dazzle light. Optical cut-off 40°. Deep anti-glare design, protect the eye.



# **Technical data**

Light source
System Wattage
Luminous flux
Luminous efficiency
Colour Temperature
Colour Rendering Index
Colour Deviation
Beam Angle
Cut-Off Angle
Tilt Angle
Anti-glare Rating
Service Lifetime
Ingress Protection
Operation Voltage
Operation Temperature
Frame
Finishing
Lighting control (option)

MODULE MR16 LED COB | 9W 5W | 7W | 12W | 15W 425lm | 595lm | 765lm | 1020lm | 1275lm 85lm/w or option 2700K, 3000K, 4000K, 6000K, [ 2700~6000K ] CRI>90, [ CRI97 ] SDCM<3 15°, 24°, 38°, [ 10°, 10°x60°, 30°x60° ] 40° 30° UGR<16 50.000 Hrs L70 B20 Ta25 IP44 220-240VAC, 50Hz -20°C ~ 45°C Aluminum Matt White, Matt Black Dali, 0-10V, Triac, Wireless, Tunable White

#### Accessories

Honeycomb can be optionally sold separately

## Notes