



Outdoor | Outline Light

RZ2065OLA

Outline Light With Die-casting Aluminum, Toughened Glass Cover Led 20W 1400lm CRI80 80*150° 24VDC 55*73*L165mm 50.000h IP65



RZ2065OLA

RZ3665OLB

Outline Light With Die-casting Aluminum, Toughened Glass Cover Led 36W 2520lm CRI80 20*150° 220VAC 53*97*L280mm 50.000h IP65

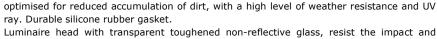


RZ3665OLA

Description







Housing: Die-casting Aluminum, Anti-Corrosion, surface with anodizing treatment and

friction, has excellent rainwater clean ability.

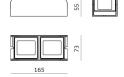
Control gear: 2 cable entries. Through-wiring possible. [2-5] 3-pole terminal block.

LED module: High-power LEDs on metal-core PCB. Lens made of optical Polymethyl. Tender and soft light to perfectly present the object without black spot and dark area.

Constant current driver with PWM gray control installed inside, RGB gray level can reach to 65 degree equally, make the dynamic light-dimmer more soft, and the color richer.

DMX512 and Dimming driver can be optionally sold separately, Powerful interface adopts high reliable bus connect, all has the function of automatic addressing.

Protection mode IP65: dust-proof and water jet-proof.

























Technical data

LED SMD Light source System Wattage 20W 36W Luminous flux 1400lm 2520lm Number of led lamp 8 Led 16 Led 70lm/w or option Luminous efficiency

2700K, 3000K, 4000K, 6000K, [RGB] Colour Temperature

Colour Rendering Index CRI>80, [CRI>90]

Colour Deviation SDCM<3

Beam Angle 8°x150° 2°x150°

Rotation Angle Anti-glare Rating

Service Lifetime 50.000 Hrs L80 B20 Ta35

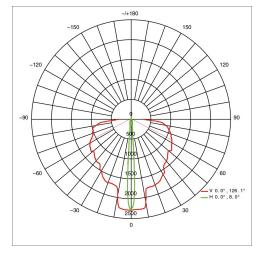
Ingress Protection IP65

Operation Voltage 24VDC 100-240VAC, 50Hz

-30°C ~ 50°C **Operation Temperature**

Frame Aluminum Grey, Matt White, Matt Black or Option

Lighting control (option) Dali, 0-10V, Triac, Wireless, DMX512



Accessories

Finishing

Notes