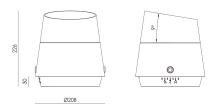
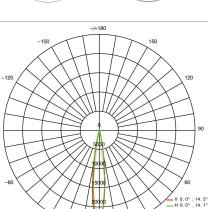
RiZÜ



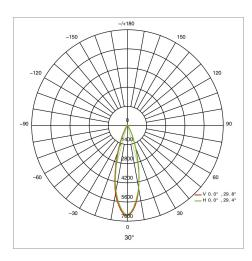








12°



Outdoor | Floodlight

RZ2266SFL

Surface Mounted Floodlight With Die-casting Aluminum, Anti-Corrosion, Transparent Toughened Glass Led 22W 1760lm CRI80 220VAC D208*H226mm 50.000h IP66

RZ3066SFL

Surface Mounted Floodlight With Die-casting Aluminum, Anti-Corrosion, Transparent Toughened Glass Led 30W 2400lm CRI80 220VAC D208*H226mm 50.000h IP66

Description

Outdoor floodlight designed to use LED lamps and a spot optic. Consists of an optical assembly and a base.

Housing: Die-casting Aluminum, Anti-Corrosion, No-Rinse surface treatment. Surface with double layer fluorine carbon spraying and optimised for reduced accumulation of dirt, with a high level of weather resistance, UV-resistant. All external screws used are made of A2 stainless steel. Silicone sealing ring ensures resistance to temperature and aging.

Base is suitable for long-term contact with the ground and has corrosion resistance. Special structure which can adjust 15 degree by vertically and horizontally realized by two fixed points, and it is easy to operate and securely installed; All core parts are in the upper space of uplight, there is 130mm height for brackets and fitting parts, no influences on uplight for water lower than 130mm.

Luminaire head with transparent toughened non-reflective glass, resist the impact and friction.

With external 30 degree Integrated hood and internal

anti-glare solution, this uplight also provides round-meshed grill, honeycomb grill, textured glass to get the "only lighting no lamp" effect.

Control gear: 1 cable entries. [2] 3-pole terminal block.

LED module: High-power LEDs on metal-core PCB. Collimating lens made of optical Polymethyl. Tender and soft light to perfectly present the object without black spot and dark area.

Dimming driver can be optionally sold separately: Dali, 0-10V, Triac, Wireless. Protection mode IP66: dust-proof and water jet-proof.



Technical data

Light source System Wattage Luminous flux Number of led lamp Luminous efficiency Colour Temperature Colour Rendering Index **Colour Deviation** Beam Angle **Rotation Angle** Anti-glare Rating Service Lifetime Ingress Protection **Operation Voltage Operation Temperature** Frame Finishina Lighting control (option) LED COB 22W 30W 1760lm 2400lm 6 Led 6 Led 80lm/w or option 2700K, 3000K, 4000K, 6000K, [RGB] CRI>80, [CRI>90] SDCM<3 2.5°, 3.5°, 6°, 12°, 20°, 30°, 45°, 60°, [10x70°] 30° Swivel UGR<13 50.000 Hrs L80 B20 Ta35 IP66 100-264VAC, 50Hz | 24VDC -30°C ~ 50°C Aluminum Dark Grey, Matt Black or Option Dali, 0-10V, Triac, Wireless, DMX512

Accessories

Notes

.....