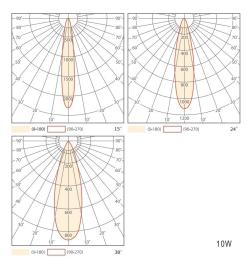





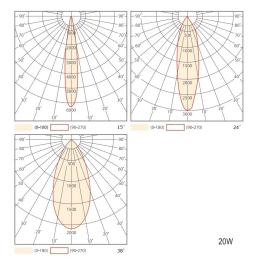
105\*105\*H100





105\*203\*H100





# Indoor | Surface Mounted

### **RZ10ASM**

Square Surface Mounted Adjustable Downlight Led 10W 850lm CRI90 105\*105\*H100mm 50.000h IP44

### **RZ20ASM**

Double Square Surface Mounted Adjustable Downlight Led 2\*10W 1700lm CRI90 105\*203\*H100mm 50.000h IP44

### Description

Designed for shallow ceiling void. With the modularized system, it's easy to use and easy to maintain.

Housing: cast aluminium, powder-coated, connection cable. Ceiling fixture: metal. Includes control gear with Led driver. 2-pole terminal block.

LED module: High-power LEDs on metal-core PCB. Collimating lens made of optical Polymethyl. Tender and soft light to perfectly present the object without black spot and dark area.

Dimming driver can be optionally sold separately: Dali, 0-10V, Triac, Wireless.

Anti-glare cone with covered mounting detail: Polymethyl, Chrome, Matt White, Matt Black, Customized. High quality optical diffuser reduce LED dazzle light. Cut-off angle 30° with Anti-glare Rating UGR<19.

















# Technical data

 Light source
 LED COB

 System Wattage
 10W | 2\*10W

 Luminous flux
 850lm | 1700lm

Luminous efficiency 85lm/w or option

Colour Temperature 2700K, 3000K, 4000K, 6000K

Colour Rendering Index CRI>90
Colour Deviation SDCM<3
Beam Angle 15°, 24°, 38°

Cut-Off Angle -Tilt Angle -

Anti-glare Rating UGR<19

Service Lifetime 50.000 Hrs L70 B20 Ta25

Ingress Protection IP44

 $\begin{array}{lll} \mbox{Operation Voltage} & 220\text{-}240\mbox{VAC, 50Hz} \\ \mbox{Operation Temperature} & -20\mbox{°C} \sim 45\mbox{°C} \\ \mbox{Frame} & \mbox{Aluminum} \\ \end{array}$ 

Finishing Matt White, Matt Black
Lighting control (option) Dali, 0-10V, Triac, Wireless

## Accessories

## Notes

\_

RiZO | Lighting & Solution - 1 - https://rizo-light.com/