



Indoor | Downlight

RZ18XRD

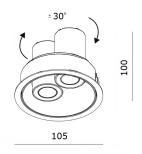
Double Round Recessed Adjustable Downlight Led 2*9W 1600lm CRI90 D105mm 50.000h IP44



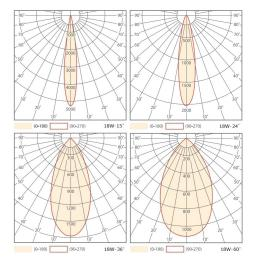
RZ24XRD

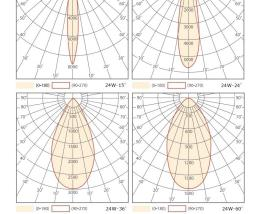
Double Round Recessed Adjustable Downlight Led 2*12W 1920lm CRI90 D105mm 50.000h





→ 95 mm





Description

Designed for shallow ceiling void. With the modularized system, it's easy to use and easy to maintain.

Housing: cast aluminium, powder-coated, connection cable. Ceiling fixture: metal. Includes control gear with Led driver. 2-pole terminal block.

LED module: High-power LEDs on metal-core PCB. Collimating lens made of optical Polymethyl. Tender and soft light to perfectly present the object without black spot and dark area.

Dimming driver can be optionally sold separately: Dali, 0-10V, Triac, Wireless.

Anti-glare cone with covered mounting detail: Polymethyl, Chrome, Matt White, Matt Black, Customized. High quality optical diffuser reduce LED dazzle light. Cut-off angle 30° with Anti-glare Rating UGR<19.



















Technical data

LED COB Light source System Wattage 2*9W 2*12W Luminous flux 2*800lm 2*960lm

Luminous efficiency 85lm/w or option Colour Temperature

2700K, 3000K, 4000K, 6000K Colour Rendering Index CRI>90 Colour Deviation SDCM<3

Beam Angle 15°, 24°, 36°, 60°

Cut-Off Angle 30° Tilt Angle

Anti-glare Rating UGR<19

50.000 Hrs L70 B20 Ta25 Service Lifetime

Ingress Protection IP44

220-240VAC, 50Hz Operation Voltage **Operation Temperature** -20°C ~ 45°C Frame Aluminum

Matt White, Matt Black Finishing Lighting control (option) Dali, 0-10V, Triac, Wireless

Accessories

Notes